

# Economics IN FOCUS

June 14, 2023

## Canadian immigration and inflation: It's complicated

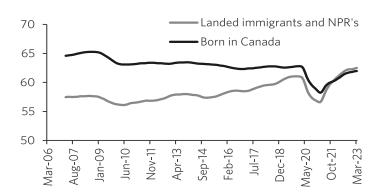
by Andrew Grantham andrew.grantham@cibc.com

No, this is not another article about the impact of rapid population growth on housing demand and prices. It should be well understood by now that housing completions are falling well short of immigration-fueled demand, putting upward pressure on resale and rental prices despite high interest rates. However, anyone who lived in Canada during the 10 years prior to the pandemic knows that it is possible to have rapid house price increases and still on-target CPI inflation.

This article examines other ways in which recent immigration is impacting the supply and demand balance within the economy, by utilizing data from the monthly Labour Force Survey. Increased employment rates among immigrants in Canada 5 years or less suggests a bigger boost to supply and potential growth from immigration than in the past. However, sector analysis suggests a disconnect between the jobs undertaken by new immigrants and the current or future needs of the economy. Moreover, an improvement in the earnings of new immigrants also points to a greater demand boost from immigration than we were seeing pre-pandemic. Where does this balance out from an inflation point of view? It's

Chart 1: Employment rates are now higher among people not born in Canada

Employment-to-population ratio (%)



Source: Statistics Canada, CIBC

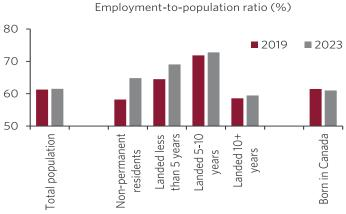
complicated.

### The supply side

With an aging domestic population bringing retirements and a drop in the overall employment rate, immigration has become an important way of growing the labour force and the economy in general. As immigration policy has become more focused on the economic category, the participation rates among newcomers into the country has risen. The tight labour market has also meant that unemployment rates among immigrants are historically low.

Added together, the employment ratio for persons born outside the country has risen above that of the domestic-born population for the first time since at least 2006 (Chart 1). Compared to 2019, which was the last pre-pandemic year but also a year that saw a big immigration-fueled population boost, the employment rates of non-landed (temporary workers, students etc) and recently-landed immigrants (Chart 2) have

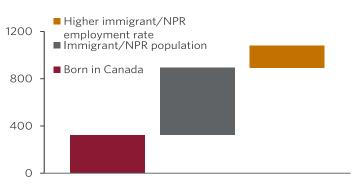
Chart 2: Employment rates have risen the most among non-landed and recently landed immigrants



Source: Statistics Canada, CIBC

Chart 3: Foreign born population has contributed to most of the employment growth seen since 2019

Contributions to change in employment since 2019 (000's)



Source: Statistics Canada, CIBC

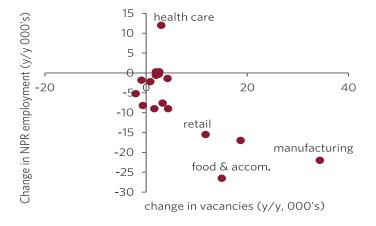
improved the most.

There has, therefore, been an even bigger boost to supply and potential growth per immigrant than we were seeing in the prepandemic economy. While work-from-home capabilities and the rollout of lower cost childcare has helped participation and employment rates in the domestic population, immigration still accounts for approximately three quarters of the jobs created since 2019 (Chart 3).

#### Job matching

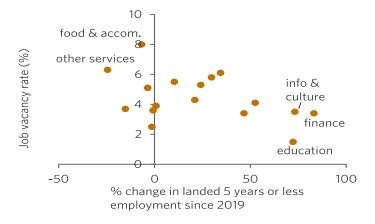
The next question is how closely newcomers into the country are matching up with the jobs that are in greatest demand. A close relationship would be most impactful not just from the point of view of improving growth, but also controlling inflation. When it comes to the non-landed immigrant population there is a clear correlation between the increase in employment and reduction in job vacancies over the past year (Chart 4). This is

Chart 4: Non-permanent residents have helped lower job vacancies in some industries



Source: Statistics Canada, CIBC

Chart 5: Strong immigrant employment growth keeping vacancy rates low in some areas; lack of growth leading to high vacancies in others



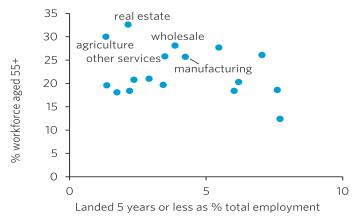
Source: Statistics Canada, CIBC

partly by design, as this group includes temporary foreign workers specifically brought into Canada to fill job vacancies. However, it also picks up the return of international students whose absence during the pandemic contributed to high vacancy rates in areas such as hospitality and retail.

Unfortunately, the link between new permanent immigration into Canada and the current or future needs of the economy isn't as tight. Since 2019, there has been strong growth in immigrant employment within education, finance and information services, which at least partly explains the comparatively lower job vacancy rates in these industries today (Chart 5). However, other industries, such as food & accommodation and other personal services, have seen little-to-no increase in the numbers of new immigrants in the workforce, which may have contributed to higher-than-average vacancy rates in these areas.

The correlation (Chart 6) between recent employment trends among new immigrants and the potential future needs of the

Chart 6: New immigrant employment rates don't correlate well with the potential future needs of the workforce



Source: Statistics Canada, CIBC

Chart 7: Average earnings of newest immigrants into Canada have risen closer to national average

Average earnings of employed immigrants landed 5 years or less as a % of total economy average

Nov-08

Apr-10

Sep-11

May-17

Mar-20

Aug-21

Aug-21

Aug-22

Aug-21

Aug-22

Aug-22

Aug-23

Aug-24

Aug-24

Aug-27

Source: Statistics Canada, CIBC

workforce is also not ideal. Due to workforces that are ageing even faster than the economy-wide average, there may soon be even greater demand for workers in areas such as agriculture, real estate, wholesale trade, other personal services and manufacturing. While it would be unfair to expect newcomers into Canada to immediately know the intricacies of the real estate market and start selling houses (although over time immigrants into Canada certainly do become involved in this sector), a greater focus on attracting people with specific skills, in trades for example, may prove beneficial.

#### The Demand Side

New immigrants who come to live and work in Canada don't just add to supply, but also to demand. And not just for housing. Population growth brings increased demand for a whole range of goods and services.

Because the newest immigrants into the country are increasingly finding jobs in higher paid sectors such as business services, finance and information, the average earnings of this group have moved closer to the national average than they were prior to the pandemic. Indeed, throughout most of the prepandemic period, the average earnings of immigrants who had been in the country for 5 years or less were between 15-20% below the total economy average (Chart 7). More recently, that shortfall has been less than 10%. This is, of course, great news from a growth point of view. From an inflation point of view, however, it suggests that the addition to demand per immigrant

is also higher than it was before the pandemic.

#### Immigration and inflation: It's complicated

Rapid immigration-fueled population growth has undoubtedly raised the economic potential of the Canadian economy and contributed to some of the upside surprises that we have seen in terms of GDP performance recently. The fact that newcomers into the country appear to be participating in the labour market and finding jobs to a greater extent than they were in the prior economic cycle suggests that immigration is having an even bigger impact on growth and supply.

However, the impact of immigration on inflation is much more complicated. New entrants into the country from permanent residents are increasingly working in sectors that aren't necessarily where the current or future needs of the economy lie, or where wage pressures from labour shortages are most prominent. Moreover, higher earnings relative to the prior cycle suggests that, while immigration is having a greater impact on supply, it is also likely having a greater impact on demand as well.

#### Contacts:

Avery Shenfeld avery.shenfeld@cibc.com

Benjamin Tal benjamin.tal@cibc.com Andrew Grantham andrew.grantham@cibc.com

Katherine Judge katherine.judge@cibc.com

CIBC Capital Markets
PO Box 500
161 Bay Street, Brookfield Place
Toronto, Canada, M5J 2S8
Bloomberg @ CIBC

economics.cibccm.com

CIBC World Markets Inc., CIBC World Markets Corp., CIBC World Markets Plc., CIBC Australia Limited and certain other corporate banking and capital markets activities of Canadian Imperial Bank of Commerce operate under the brand name CIBC Capital Markets.

This report is issued and approved for distribution by (a) in Canada, CIBC World Markets Inc., a member of the Investment Industry Regulatory Organization of Canada, the Toronto Stock Exchange, the TSX Venture Exchange and a Member of the Canadian Investor Protection Fund, (b) in the United Kingdom, CIBC World Markets plc, which is regulated by the Financial Services Authority, and (c) in Australia, CIBC Australia Limited, a member of the Australian Stock Exchange and regulated by the ASIC (collectively, "CIBC") and (d) in the United States either by (i) CIBC World Markets Inc. for distribution only to U.S. Major Institutional Investors ("MII") (as such term is defined in SEC Rule 15a-6) or (ii) CIBC World Markets Corp., a member of the Financial Industry Regulatory Authority. U.S. MIIs receiving this report from CIBC World Markets Inc. (the Canadian broker-dealer) are required to effect transactions (other than negotiating their terms) in securities discussed in the report through CIBC World Markets Corp. (the U.S. broker-dealer).

This report is provided, for informational purposes only, to institutional investor and retail clients of CIBC World Markets Inc. in Canada, and does not constitute an offer or solicitation to buy or sell any securities discussed herein in any jurisdiction where such offer or solicitation would be prohibited. This document and any of the products and information contained herein are not intended for the use of private investors in the United Kingdom. Such investors will not be able to enter into agreements or purchase products mentioned herein from CIBC World Markets plc. The comments and views expressed in this document are meant for the general interests of wholesale clients of CIBC Australia Limited.

This report does not take into account the investment objectives, financial situation or specific needs of any particular client of CIBC. Before making an investment decision on the basis of any information contained in this report, the recipient should consider whether such information is appropriate given the recipient's particular investment needs, objectives and financial circumstances. CIBC suggests that, prior to acting on any information contained herein, you contact one of our client advisers in your jurisdiction to discuss your particular circumstances. Since the levels and bases of taxation can change, any reference in this report to the impact of taxation should not be construed as offering tax advice; as with any transaction having potential tax implications, clients should consult with their own tax advisors. Past performance is not a guarantee of future results.

The information and any statistical data contained herein were obtained from sources that we believe to be reliable, but we do not represent that they are accurate or complete, and they should not be relied upon as such. All estimates and opinions expressed herein constitute judgments as of the date of this report and are subject to change without notice. This report may provide addresses of, or contain hyperlinks to, Internet web sites. CIBC has not reviewed the linked Internet web site of any third party and takes no responsibility for the contents thereof. Each such address or hyperlink is provided solely for the recipient's convenience and information, and the content of linked third-party web sites is not in any way incorporated into this document. Recipients who choose to access such third-party web sites or follow such hyperlinks do so at their own risk.

© 2023 CIBC World Markets Inc. All rights reserved. Unauthorized use, distribution, duplication or disclosure without the prior written permission of CIBC World Markets Inc. is prohibited by law and may result in prosecution.

The CIBC logo and "CIBC Capital Markets" are trademarks of CIBC, used under license..