

Economics IN FOCUS

September 9, 2024

Savings grace: Is a higher savings rate protecting homeowners from upcoming mortgage renewals?

by Andrew Grantham andrew.grantham@cibc.com

While growth within the Canadian economy has been mediocre and rather boring in recent quarters, an interesting subplot within the GDP data has been the continued rise in the household savings rate. At 7.2% in Q2, up from 6.7% in the prior quarter, and well above the 2% average recorded in 2019, the elevated savings rate is being seen in some quarters as a sign that homeowners are putting money aside to help with upcoming mortgage renewals.

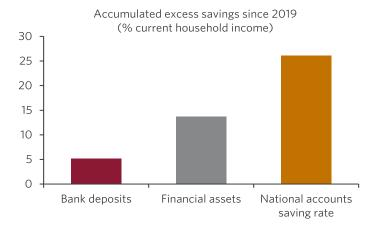
We have doubts about that narrative. The household savings rate within the quarterly GDP reports is far from a perfect gauge of excess liquidity, and alternative measures suggest a lower level of accumulated excess saving (Chart 1). Moreover, detailed breakdowns suggest that it is not the most vulnerable households (i.e. homeowners in BC and Ontario with large mortgages) that are driving most of the excess savings activity. Because of that the wall of mortgage renewals looming next year and in 2026 remains a downside risk to the economy, even as interest rates move lower.

Wide goalposts

The quarterly household savings rate is a very naive measure, as it is simply the gap between after tax income and consumption. This raises a number of complications in trying to judge how much households are actually saving.

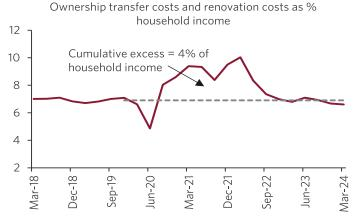
First is that consumer spending in the national accounts doesn't cover everything that households may spend their income on. During the pandemic, when many avenues of spending were closed, housing resale and renovation activity spiked. However, expenditures in these areas are classified under residential investment rather than consumer spending. While spending in these areas are now back to pre-pandemic norms as a percentage of personal income, and as such are not a cause of the current elevated savings rate (Chart 2), this is a reason to believe that the accumulated savings during the pandemic were not as large as the quarterly national accounts data would suggest.

Chart 1: Bank deposits suggest much smaller excess savings than national accounts data



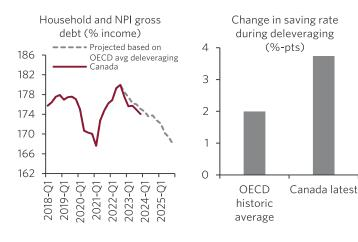
Source: Haver, Statistics Canada, CIBC

Chart 2: Households spent excess cash on housing during the pandemic



Source: Statistics Canada, CIBC

Chart 3: Rise in savings rate linked to declining debt-to-income

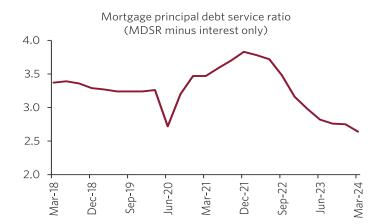


Source: OECD, CIBC

The quarterly household saving rate will also be influenced by how consumer spending is being funded i.e. whether it is actually through income earned or borrowing. During periods of rising debt, the household savings rate will generally be lower. In the current situation, where debt-to-income is declining, the savings rate will naturally look higher. So far the reduction in debt-to-income in Canada, and the rise in the savings rate, has gone beyond the average of what other OECD countries have seen during periods of deleveraging (Chart 3). This suggests a degree of excess savings, although our starting point for debt-to-income was also higher than the OECD average at the start of deleveraging periods.

However, a reduction in debt as a proportion of income doesn't necessarily mean that households are actively paying down debt. Rather it's typically a sign of reluctance to take on additional credit. This certainly appears to be the case currently in Canada, given that mortgage principal payments have fallen to their lowest level since 2012 as a proportion of income, despite overall mortgage debt being much higher (Chart 4).

Chart 4: Less income being diverted to mortgage principal payments



Source: Statistics Canada, CIBC

This largely reflects the fact that households on variable rate, fixed payment, mortgages have seen a greater proportion of their payments diverted to interest rather than principal payments. While some households have raised monthly payments or made lump sum contributions as an offset, on average there is still a lower proportion of principal being paid down.

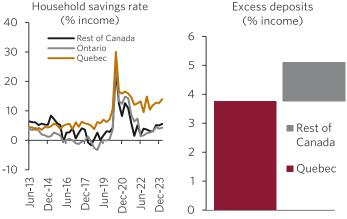
Another issue, related to whether spending is being driven by debt accumulation or not, is the way some durable goods are treated in the quarterly GDP figures. A car purchase, for example, will be added to consumption in the quarter that the transaction is finalised, even if the purchase is financed. In periods such as today where unit auto sales are low relative to their long-run trend, consumption appears weaker and the savings rate higher. Definitional issues related to how homeowner costs are imputed (through equivalent rents) and how capital gains are treated in income also influence the quarterly savings rate.

Because of the factors listed above and others, any attempt to calculate accumulated savings from the quarterly national accounts data should be done with caution. Bank deposit, or wider household financial asset data, may be a better way to view excess household saving. These data suggest that some excess liquidity does exist, but at between 5% and 13% of current household income it is much lower than the 25% suggested by the national accounts figures (see chart 1 again).

From how much to who

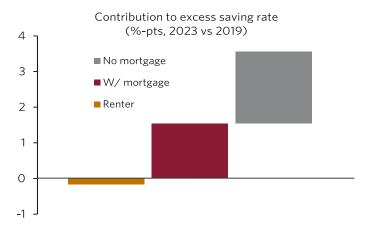
Whichever measure of excess savings you prefer, each suggests that the excess savings may not be held by those households most at risk from upcoming mortgage renewals. Geographically, the rise in the national savings rate (Chart 5, left) and excess bank deposits has been much more pronounced in Quebec than in the rest of the country. Indeed, of excess bank deposits, almost three-quarters is held in Quebec (Chart 5, right). Unfortunately, it was areas of the country where house prices were already most expensive (Ontario and BC) that saw the

Chart 5: Quebec has been driving much of the excess savings



Source: Statistics Canada, Provincial governments, Haver, CIBC

Chart 6: Higher saving rate in 2023 mainly driven by homeowners with no mortgage



Source: Statistics Canada, CIBC

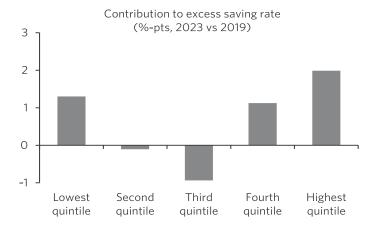
largest growth in mortgages during the pandemic, and it is those mortgages that will be up for renewal in the coming years.

Breakdowns of the national accounts savings rate by homeowner status and income groups also suggest potentially lower liquidity amongst the most vulnerable households. The latest available annual data are for 2023, and show that around 60% of the increased savings relative to 2019 was driven by homeowners without a mortgage — a group that accounts for around a quarter of the population (Chart 6).

By income group, the highest and lowest have driven most of the increase in the savings rate (Chart 7). The lowest quintile will include households more likely to be renters, or potentially retirees. Meanwhile, the highest quintile, despite having quite large mortgages on average, are unlikely to be those most stretched by payments relative to their income.

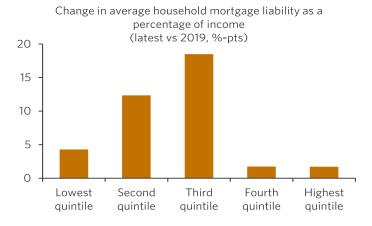
Interestingly, the savings of the second and third quintile were actually down relative to 2019, and it was households in these areas that took on proportionally more mortgage debt during

Chart 7: Excess savings mainly driven by highest income earners



Source: Statistics Canada, CIBC

Chart 8: Middle income earners took on proportionately more mortgage debt during the pandemic



Source: Statistics Canada, CIBC

the pandemic years (Chart 8) and who may need to make cutbacks to spending when their mortgages are renewed at higher rates.

Savings grace?

The higher household savings rate seen post-pandemic appears to be no saving grace for homeowners with upcoming mortgage renewals. Not only may the true amount of excess savings in the economy be less than implied by this simple measure, but the distribution appears to be tilted towards the least vulnerable households.

There is a saving grace for the economy as a whole. As interest rates come down, those households that have been incentivized to save more and take on less debt may up their spending and help drive an acceleration in household consumption and residential investment. However, the wall of mortgages coming up for renewal next year and in 2026 remains a threat, and the Bank of Canada may have to take interest rates slightly below neutral to mitigate the risk at that time.

Contacts:

Avery Shenfeld avery.shenfeld@cibc.com

Benjamin Tal benjamin.tal@cibc.com Andrew Grantham andrew.grantham@cibc.com

Ali Jaffery
ali.jaffery@cibc.com

Katherine Judge katherine.judge@cibc.com

CIBC Capital Markets
PO Box 500
161 Bay Street, Brookfield Place
Toronto, Canada, M5J 2S8
Bloomberg @ CIBC

economics.cibccm.com

CIBC Capital Markets is a trademark brand name under which Canadian Imperial Bank of Commerce ("CIBC"), its subsidiaries and affiliates (including, without limitation, CIBC World Markets Inc., CIBC World Markets Corp. and CIBC Capital Markets (Europe) S.A.) provide different products and services to our customers around the world. Products and/or services offered by CIBC include corporate lending services, foreign exchange, money market instruments, structured notes, interest rate products and OTC derivatives. CIBC's Foreign Exchange Disclosure Statement relating to guidelines contained in the FX Global Code can be found at www. cibccm.com/fxdisclosure. Other products and services, such as exchange-traded equity and equity options, fixed income securities and futures execution of Canadian securities, are offered through directly or indirectly held subsidiaries of CIBC as indicated below.

Distribution

This report is issued and approved for distribution: (a) in Canada, by CIBC World Markets Inc., a member of the Canadian Investment Regulatory Organization, the Toronto Stock Exchange, the TSX Venture Exchange and a Member of the Canadian Investor Protection Fund; and (b) in the United States, by either: (i) CIBC World Markets Inc. for distribution only to U.S. Major Institutional Investors ("MII") (as such term is defined in SEC Rule 15a-6) or (ii) CIBC World Markets Corp., a member of the Financial Industry Regulatory Authority. U.S. MIIs receiving this report from CIBC World Markets Inc. (the Canadian broker-dealer) are required to effect transactions (other than negotiating their terms) in securities discussed in the report through CIBC World Markets Corp. (the U.S. broker-dealer).

This report is provided, for informational purposes only, to institutional investor and retail clients of CIBC World Markets Inc. in Canada and does not constitute an offer or solicitation to buy or sell any securities discussed herein, including (without limitation) in any jurisdiction where such offer or solicitation would be prohibited.

The distribution of this report in the United Kingdom is being made only to, or directed only at, persons falling within one or more of the exemptions from the financial promotion regime in section 21 of the UK Financial Services and Markets Act 2000 (as amended) ("FSMA") including, without limitation, to the following:

- authorised firms under FSMA and certain other investment professionals falling within article 19 of the FSMA (Financial Promotion) Order 2005 ("FPO") and directors, officers and employees acting for such entities in relation to investment;
- · high value entities falling within article 49 FPO and directors, officers and employees acting for such entities in relation to investment; and
- persons who receive this presentation outside the United Kingdom.

The distribution of this report to any other person in the United Kingdom is unauthorised and may contravene FSMA. No person falling outside such categories should treat this report as constituting a promotion to them or rely or act on it for any purposes whatsoever. This report is distributed solely to eligible counterparties or professional clients and not retail clients as defined in point (8) of Article 2 of Regulation (EU) No 2017/565 as it forms part of UK domestic law by virtue of the European Union (Withdrawal) Act 2018.

For all other jurisdictions, this report is distributed solely to institutional clients and not retail clients as defined by the applicable securities legislation and regulation to which CIBC Capital Markets may be subject in any jurisdiction.

Miscallaneous

This report does not take into account the investment objectives, financial situation or specific needs of any particular client of CIBC. Before making an investment decision on the basis of any information contained in this report, the recipient should consider whether such information is appropriate given the recipient's particular investment needs, objectives and financial circumstances. CIBC suggests that, prior to acting on any information contained herein, you contact one of our client advisers in your jurisdiction to discuss your particular circumstances. Since the levels and bases of taxation can change, any reference in this report to the impact of taxation should not be construed as offering tax advice; as with any transaction having potential tax implications, clients should consult with their own tax advisors. Past performance is not a guarantee of future results.

The information and any statistical data contained herein were obtained from sources that we believe to be reliable, but we do not represent that they are accurate or complete, and they should not be relied upon as such. All estimates and opinions expressed herein constitute judgments as of the date of this report and are subject to change without notice.

This report may provide addresses of, or contain hyperlinks to, Internet web sites. CIBC has not reviewed the linked Internet web site of any third party and takes no responsibility for the contents thereof. Each such address or hyperlink is provided solely for the recipient's convenience and information, and the content of linked third-party web sites is not in any way incorporated into this document. Recipients who choose to access such third-party web sites or follow such hyperlinks do so at their own risk.

Unauthorized use, distribution, duplication or disclosure without the prior written permission of CIBC World Markets Inc. is prohibited by law and may result in prosecution.

CIBC Capital Markets and the CIBC Logo Design are trademarks of CIBC, used under license.